## Reception Homework - Friday 3<sup>rd</sup> May 2024

Once your homework is completed, take a photo and upload it onto Tapestry. Please give it the title: Homework 03.05.2024

## Activity:


In school, we have been learning about doubles in maths. Use the sheet below to complete the doubling questions. Draw the correct number of dots on the other wing and then write the total underneath. If you do not have a printer, you could draw the ladybirds in your book instead! Can you say the stem sentence to describe what you see?

## Parents:

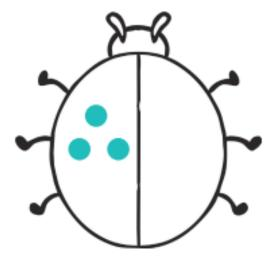
- Support your child drawing the correct number of spots on the other side of the ladybird.
- Support your child with forming the numeral correctly when writing the double total.
- If you do not have a printer, please draw the ladybirds in the homework book instead.
- Support your child with saying the stem sentence that we say in school to support the children with recalling doubling facts:
  - > 2 is made of 1 and 1. 1 and 1 makes 2.
  - > 4 is made of 2 and 2. 2 and 2 makes 4.
  - ➤ 6 is made of 3 and 3. 3 and 3 makes 6.
  - > 8 is made of 4 and 4. 4 and 4 makes 8.
  - > 10 is made of 5 and 5. 5 and 5 makes 10.



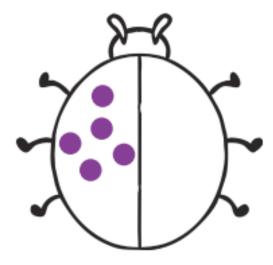
## **Ladybird Doubles**




Double 1 is \_\_\_\_\_



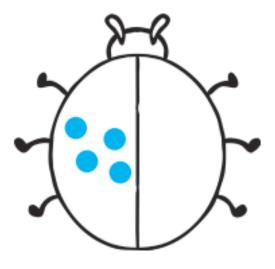
Double 3 is \_\_\_\_\_



Double 5 is \_\_\_\_\_



Double 2 is \_\_\_\_\_



Double 4 is \_\_\_\_\_



